This brochure has been produced by the Ontario Federation of Anglers and Hunters with the support and cooperation of:

Canadian Wildlife Service

Canadian Nursery Landscape Association

Ducks Unlimited Canada

Manitoba Purple Loosestrife Project

Minnesota Department of Natural Resources

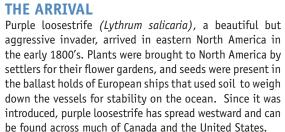
Ontario Ministry of Natural Resources







Purple Loosestrife



THE PROBLEM

Purple loosestrife is a very hardy perennial which can rapidly degrade wetlands, diminishing their value for wildlife habitat. Wetlands are the most biologically diverse, productive component of our ecosystem. Hundreds of species of plants, birds, mammals, reptiles, insects, fish and amphibians rely on healthy wetland habitat for their survival.

However, when purple loosestrife gets a foothold, the habitat where fish and wildlife feed, seek shelter, reproduce and rear young, quickly becomes choked under a sea of purple flowers. Areas where wild rice grows and is harvested, and where fish spawn, are degraded. An estimated 190,000 hectares of wetlands, marshes, pastures and riparian meadows are affected in North America each year, with an economic impact of millions of dollars.

Purple loosestrife also invades drier sites. Concern is increasing as the plant becomes more common on agricultural land, encroaching on farmers' crops and pasture land.

THE CHALLENGE

Many organizations throughout North America have taken action to control the spread of purple loosestrife. Their response has been characterized by unparalleled cooperation with the result being the most successful biological control program for an invasive species in North America. National wildlife services, state/provincial natural resource and environment agencies, universities, nursery trades associations, and conservation and community organizations have responded to the purple loosestrife invasion by raising awareness of the threat posed by this invasive plant, how to prevent its spread and methods of control.



HOW TO IDENTIFY PURPLE LOOSESTRIFE

Flower: Five or six pink-purple petals surrounding small, yellow centers. Each flower spike is made up of many individual flowers which bloom in late June to

Seed Capsule: Appear as flowers begin to drop off and contain many tiny seeds. Depending on where you live, plants may go to seed as early as late July.

Seed: As tiny as grains of sand, seeds are easily spread by water, wind, wildlife and humans (mature plant can produce up to 2.7 million seeds annually). Germination can occur the following season, but seeds may lay dormant for several years before sprouting.

Leaves: Downy, with smooth edges, arranged opposite in pairs which alternate down the stalk at 90° angles, however, they may appear in groups of

Stalk: Square, five- or sixsided, woody, as tall as 2m (6+ ft.) with several stalks on mature plants.

Perennial Rootstock: Extensive on mature plants and can send out up to 30 to 50 shoots, creating a dense web which chokes out other plant life.

DON'T BE FOOLED BY THESE LOOK-A-LIKES



Gividelines For Control

spike like purple loosestrife.



Blue Vervain: Small purple flow- Winged Loosestrife: Leaves alterer spikes: edges of leaves are nate with small stems attaching to

Purple loosestrife can easily spread if improper control methods are used. The following chart and guidelines will ensure that your efforts to control the spread of purple loosestrife are effective.

control efforts on drainage ditches or streams leading from these areas to limit the spread of purple loosestrife.



Swamp Loosestrife: Individual Fireweed: The conical flower spike flowers ring the stem above leaf is 10-13 cm (4-5 inches) wide at pairs. They do not form a flower the base. Stem is round and leaves alternate.



In areas too heavily infested to pull, cut or dig plants, focus



6 11 14 12

	Isolated plants	Small less than 1 acre (0.1 - 0.5 hectares)	Medium up to 4 acres (0.5 - 2 hectares)	Large more than 4 ac (more than 2 h tares)	
Low Density 1 to 50 plants (1 - 25% of the area)				at at	
Medium Density 50 to 1,000 (25 - 75% of the area)					
High Density more than 1,000 (75 to 100% of the area)					

Key To Chart Symbols

Digging & Hand Pulling

Pulling by hand is easiest when plants are young (up to two years) or when in sand. Older plants have larger roots that can be eased out with a garden fork. Remove as much of the root system as possible, because broken roots may sprout new plants.

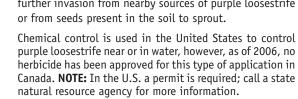
Removing flowering spikes before going to seed will prevent more plants in future years -remember each mature plant can produce over 2 million seeds per year. Also, carefully remove last year's dry seed heads, as they may still contain seeds. Finally, cut the stems at the ground to inhibit growth and put all plant material in the garbage.

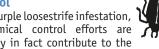
Chemical Control

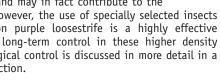
If an infestation is in a dry, upland area, and on your property, an approved herbicide can \mathcal{H} be applied to individual plants by selective hand spraying. Broadcast spraying is not recommended as it kills all broad-leaved plants, leaving the area open to further invasion from nearby sources of purple loosestrife

Biological Control


In areas of severe purple loosestrife infestation, manual and chemical control efforts are ineffective and may in fact contribute to the problem. However, the use of specially selected insects that feed on purple loosestrife is a highly effective method for long-term control in these higher density areas. Biological control is discussed in more detail in a following section.











R

Gividelines For Control

- The best time to control purple loosestrife is before it goes to seed in late June, July and early August when it is in flower and plants are easily recognized. Once flower petals start to drop from the bottom of the spike, the plant begins to produce seed. Control activities can continue during this time, but require greater care so seeds are not shaken from the plant. At sites where plants have gone to seed, remove all of the flowering spikes first by bending them over a plastic bag and cutting them off into the bag. Further cutting of stems or pulling can now take place without fear of spreading the tiny seeds.
- Proper disposal of plant material is important. Put all plant pieces in plastic bags (vegetation rots quickly in plastic) and take the bags to a sanitary landfill site. Be sure the landfill site doesn't require bags to be broken open for composting. Composting is not advised, as purple loosestrife seeds may not be destroyed and the thick, woody stem and roots take a long time to decompose.
- **Be aware** that your clothes and equipment may transport the small seeds to new areas. Thoroughly brush off your clothes and equipment before leaving the site.
- Keep site disturbance to a minimum. Wetlands provide habitat for many native song birds, waterfowl, mammals, amphibians, and fish which depend on native wetland vegetation. Wetlands are also home to many rare and delicate plants. Take care not to trample or damage native vegetation when controlling purple loosestrife.



Biological Control

WHY BIOLOGICAL CONTROL?

When a plant is introduced to an area outside of its native range, it usually leaves behind the natural enemies that control its population. The purpose of biological control (biocontrol) is to reunite a plant with its natural enemies. Complete eradication is unlikely; the goal of biocontrol is to reduce numbers of the target plant to reduce its ability to displace native vegetation.

Obviously, extreme caution must be taken when introducing one organism to control another. Prior to any introduction of a biological control agent, intensive testing is conducted to ensure that a safe and effective agent is selected.





Beetle damage to Loosestrife plant

SELECTION AND SCREENING PROCEDURES Before approval is granted to release biological control agents in Canada or the U.S., years of testing are required to determine that they will only affect the target species.

Testing is usually done in Europe by the International Institute of Biological Control in collaboration with Canadian and U.S. scientists. This enables controlled laboratory testing and natural field testing to be conducted in the insects' native home, to avoid the risk of a foreign species escaping.

Once testing is completed, a report is written for submission to a Canadian Advisory Committee and a U.S. Technical Advisory Group. If both the Canadian and U.S. representatives are satisfied that the benefits outweigh the risks, they recommend the release of biological control

Once approved for release in Canada or the U.S., insects must pass through national guarantine facilities to ensure that they are the correct species and are free of disease and parasites.

Biological Control

FINDING BIOLOGICAL CONTROLS

In the mid-1980's, biologists began to conduct a search for biological control agents for purple loosestrife. Of the more than 100 insects that feed on purple loosestrife in Europe, several species were thought to have had excellent potential. Testing began in Europe and was completed in North America between 1987 and 1991. Included in the tests were "feeding trials" which exposed the insects to approximately 50 species of plants including wetland species native to North America, and important commercial and agricultural species.

Five species of beetles received approval for release in North America, first from the United States government, and then from the Canadian government in 1992. Galerucella pusilla and G. calmariensis are leaf-eating beetles which seriously affect growth and seed production. Hylobius transversovittatus is a root-boring weevil whose larvae feed on the root tissue, destroying the plant's nutrient source for leaf development, which in turn leads to the complete destruction of mature plants. Finally, two flowereating beetles, Nanophyes brevis and N. marmoratus, severely reduce seed production of purple loosestrife.

RELEASE AND MONITORING PROTOCOL

Since the initial importation to North America, four of the control agents have been released in Canada and the United States. As of 2006, G. pusilla, and G. calmariensis have been released in 9 Canadian provinces and at least 33 U.S. states. H. transversovittatus and N. marmoratus have also been released on a limited basis in the United States and Canada. The other flower-eating beetle has yet to be released in North America.

At the time of insect release, site characteristics including habitat and soil type, size of infestation and water levels are recorded. Follow-up visits to the site occur later in that season, and in subsequent years, so that survival and establishment of the beetles can be assessed and their impact on the plant population evaluated



Galerucella species photo, Matt Vardy

Is Purple Loosestrife Growing In Your Garden? Biological Control

THE IMPACT OF BIOLOGICAL CONTROL ON PURPLE LOOSESTRIFE

The biological control program for purple loosestrife has proven to be one of the most successful examples of control of an invasive species in North America. Since 1992, releases of both species of Galerucella beetle have effectively reduced the density of purple loosestrife by reducing shoot growth, preventing or delaying flowering and reducing seed production. At many release sites, reductions of purple loosestrife have occurred by more than 80%. The beetles will also disperse, flying to new purple loosestrife stands as its food supply dwindles.

The beetles will never completely eradicate purple loosestrife populations, but will enable the re-establishment of native plants within our wetland habitats. It is estimated that in the long term, (over the next 10 to 20 years) purple loosestrife will be significantly reduced across the North American landscape.

It is important that we continue to work together to control the spread of purple loosestrife to new areas by using the control guidelines outlined previously and by removing any plants in your garden.





Before & after photos courtesy of Jim Corrigan

Alternative Plantings For Purple Loosestrife

If you currently have purple loosestrife or a cultivar growing in your garden, please remove it (roots and all) or at least cut off the flower tops BEFORE they begin to form seed and dispose in the garbage, not the compost.

The Canadian Nursery Landscape Association has discouraged the sale of purple loosestrife by its members. As a result, many garden centres and seed distribution companies have responded by voluntarily refusing to sell purple loosestrife and its cultivars.

The following plants are examples of some ornamental and native species available at garden centres and nurseries that have similar characteristics but pose no threat to our natural

Common Name	Botanical Name	Native	Bloom Colour	Bloom Period	Moisture Required	Light	Height		
Blazing Star	Liatris spicata	у	pink, purple, white	July-August	well drained soil	sun	60-120cm (2'-4')		
Blue Iris/Blue Flag	Iris versicolour	у	Blue	June-July	wet	sun	60-90cm (2'-3')		
Blue Vervain	Verbena hastate	у	blue-purple	July-September	medium to wet	sun	90-150cm (3'-5')		
Cardinal Flower	Lobelia cardinalis	у	deep red	July	medium to wet	sun/shade	60-120cm (2'-4')		
Culver's Root	Veronicastrum virginicum	у	white	August	medium to wet	sun/shade	90-180cm (3'-6')		
Delphinium	Delphinium spp.	no	blue, purple, pink	July-August	medium	sun	30-180cm (1'-6')		
Astilbe - False Spirea	Astilbe x arendsii	no	pink, purple, crimson	June-July	medium	part shade	30-120cm (1'-4')		
Great Blue Lobelia	Lobelia syphilitica	у	blue	August-September	medium to wet	part shade	60-90cm (2'-3')		
Joe-Pye Weed	Eupatorium maculatum	у	pink	July-September	medium to wet	sun	90-180cm (3'-6')		
Lupine, Wild/Sundial	Lupinus perennis	у	purple	May-June	well drained soil	full/part sun	60-90cm (2'-3')		
Swamp Milkweed	Asclepias incarnata	У	pink, rose-purple	July-August	wet	sun	90-150cm (3'-5')		
Turtlehead	Chelone glabra	У	white, rose-pink	July-September	medium to wet	sun	60-90cm (2'-3')		

For more information ...

If you would like more information about purple loosestrife, the problems it causes, regulations to prevent its spread, or methods and permits for its control contact:

INVADING SPECIES HOTLINE Call 1-800-563-7711 (in Ontario) or 705-748-6324 Email: invading species@ofah.org www.invadingspecies.com

Printed in Canada

The Rocket Tomentosum

In some states and provinces, noxious weed laws or

other state/provincial laws make it illegal to plant purple

loosestrife (Lythrum salicaria) and its cultivars. However,

it is still legally available for sale at some locations. **DO**

NOT BUY IT! Also, purple loosestrife seeds are present in

some wildflower seed mixes--check the label before you

Garden varieties of loosestrife, which were once thought to

be sterile, can cross-pollinate with wild purple loosestrife

to produce viable seed. Gardeners can help protect our

environment by not planting purple loosestrife or the

Brightness

■ Flashfire

Florarose

Morden Gleam

Morden Rose

Purple Dwarf

Rose Queen

The Beacon

Rosv Gem

Happy

Robert

Dropmore Purple

buy any seed packages.

following cultivars:

Atropurpureum

Columbia Pink

Firecandle

Gypsy Blood

Morden Pink

Pink Spires

Purple Spires

Rose Gleam

Rosy Glow

Roseum superbum

Lady Sackville

Floralie

